

# Product Home Screen

## Mikrotik WireGuard Business-VPN module


**WISECP**

[Order now](#) | [Download](#) | [FAQ](#)


### Available options in the client panel:

- VPN Account Creation Button
- Port Forwarding Management Button
- Links in the form of buttons to the instruction and VPN clients
- General information about the service
- List of VPN Users Encrypted by the Client with Status and Edit Button


### Screenshot of the client area



Add VPN account



Port Forwarding








User manual



Download VPN client

Network configuration

 Dedicated IP:	77.87.125.206
 Private internal network:	192.168.101.0/24
 VPN Protocols:	WireGuard
 Number of VPN accounts:	4/5
 Bandwidth download/upload:	5/5 M per account

VPN accounts

		2 (192.168.101.2/32)	WireGuard online: <b>yes</b> 213.134.190.109:13435 RX/TX: 54606980/498508584
		server1 (192.168.101.3/32)	WireGuard online: <b>not</b>
		cam1 (192.168.101.4/32)	WireGuard online: <b>not</b>
		cam2 (192.168.101.5/32)	WireGuard online: <b>not</b>

Revision #1  
Created 25 November 2023 15:26:30 by Ruslan  
Updated 25 November 2023 22:44:33 by Ruslan