

Product Home Screen


Mikrotik WireGuard VPN module **WISECP**


[Order now](#) | [Download](#) | [FAQ](#)


Available options in the client panel:

- Links in the form of buttons to the instruction and VPN clients
- General information about the service
- Option to download WireGuard configuration as a file
- QR code for WireGuard configuration
- VPN connection status
- VPN interface reboot function (to reset a frozen connection)

Screenshot of the client area


Download VPN client


User manual


Reset VPN interface

Management VPN account

VPN Protocols	WireGuard
Bandwidth download/upload	5/5 M
IP address	192.168.88.2
Endpoint	N/A
Latest handshake	N/A
Transfer RX	0 bytes
Transfer TX	296 bytes

WireGuard configuration

DOWNLOAD CONFIG



```
[Interface]
Address = 192.168.88.2
DNS = 8.8.8.8,1.1.1.1
PrivateKey = oCzuOvKrg8s955HVz1NLK0xnZJCP1r3ITnqEUSAmQwA=

[Peer]
PersistentKeepalive = 25
Endpoint = vpn-test.uuq.pl:13232
PublicKey = QwQRKYAA3TTHkR8/c7JuoWGoJ9GdjfnOSswXXDXZARg=
AllowedIPs = 0.0.0.0/0, ::/0
```



Download VPN client



User manual



Reset VPN Interface

Management VPN account

VPN Protocols

WireGuard

Bandwidth download/upload

5/5 M

IP address

192.168.88.2

Endpoint

N/A

Latest handshake

N/A

Transfer RX

0 bytes

Transfer TX

296 bytes



296 bytes

WireGuard configuration

 [DOWNLOAD CONFIG](#)



```
[Interface]
Address = 192.168.88.2
DNS = 8.8.8.8,1.1.1.1
PrivateKey = oCzuOvKrg8s955HVz1NtK0xnZJCPlr3I

[Peer]
PersistentKeepalive = 25
Endpoint = vpn-test.uuq.pl:13232
PublicKey = QWQRKYAA3TTHkR8/c7JuOwGoJ9GdjfnOS
AllowedIPs = 0.0.0.0/0, ::/0
```

Revision #3

Created 25 November 2023 12:22:53 by Ruslan

Updated 18 June 2024 03:48:51 by Ruslan